




AC 1300

Wireless Dual Band PCI Express Adapter *Archer* T6E

Highlights

- Easy Installation Upgrade your desktop system easily by plugging the Archer T6E Wi-Fi adapter into an available PCI-E slot
- **Hi-Speed Wi-Fi** Up to 1300Mbps Wi-Fi speeds (867Mbps on 5GHz band or 400Mpbs on 2.4GHz band)
- **802.11ac Dual Band** 3 times faster than the 802.11n standard, perfect for hi-intensity network usage
- Backward Compatibility With support for 802.11 a/b/g/n standards
- Broad Wireless Range 2 external antennas ensure a greater range of Wi-Fi connection and stability





Features



Speed

- Blazingly Fast Wi-Fi Speeds of up to 1300Mbps with 867Mbps at 5GHz or 400Mbps at 2.4GHz band, ideal for HD streaming, online gaming and large file downloads
- 802.11ac Support Wi-Fi technology that is 3 times faster than 802.11n



Wi-Fi Range

 Broad Wireless Range – 2 external antennas provide ultimate Omni-Directional wireless coverage, delivering a stable connection to your Wi-Fi network



Reliability

- Heat Sink Dissipates heat to help increase performance and improve stability
- Dual Band Selectable 2.4GHz and 5GHz bands to avoid wireless signal interference



Ease of Use

- Backwards Compatibility Supports routers utilizing 802.11 a/b/g/n Wi-Fi standards
- Simple Installation Simply slot the adapter into any free PCI-E socket in your desktop PC and connect to an available Wi-Fi network
- Easy Management The bundled management utility offers easy administration to control your Wi-Fi network



Security

 Active Defense – WPA/WPA2 encryption provides your Wi-Fi network with advanced protection against security threats

Specifications

Wireless

· Wireless Standards: IEEE 802.11ac/n/a 5GHz, IEEE 802.11b/g/n 2.4GHz

Frequency: 2.4GHz or 5GHz

Signal Rate: 867Mbps at 5GHz, 400Mbps at 2.4GHz

Transmit Power: 5GHz: <23dBm (EIRP), 2.4GHz: <20dBm (EIRP)

Reception Sensitivity: 5GHz

11a: -68dBm

11n HT20: -64dBm

11n HT40: -61dBm

11ac HT20: -59dBm

11ac HT40: -54dBm

11ac HT80: -51dBm

2.4GHz:

11b: -76dBm

11g: -68dBm

11n HT20: -64dBm

11n HT40: -61dBm

- · Wireless Modes: Ad-Hoc / Infrastructure mode
- · Wireless Security: Support 64/128 bit WEP, WPA-PSK/WPA2-PSK,802.1x
- Modulation Technology: DBPSK, DQPSK, CCK, OFDM, 16-QAM, 64-QAM, 256-QAM

Hardware

- Dimensions (W x D x H): 4.8 x 4.5 x 0.85 in. (120.8 x 115.2 x 21.5 mm)
- · Antenna: 2 Dual Band Detachable Antennas

Others

Package Contents

- · AC 1300 Wireless Dual Band PCI Express Archer T6 E
- · Resource CD
- · Quick Installation Guide

Certification

· CE, FCC, RoHS


System Requirements

· Windows 8.1/8/7/XP 32/64bits

Environment

- · Operating Temperature: 0 ~40 (32 ~104)
- Storage Temperature: -40 ~70 (-40 ~158)
- Operating Humidity: 10%~90% non-condensing
- · Storage Humidity: 5%~90% non-condensing

Diagram




Others

Ideal to use with





Similar Products









👯 🗖 For more information, please visit

http://www.tp-link.com/en/products/details/?model=Archer+T6E

or scan the QR code left

Specifications are subject to change without notice. TP-LINK is a registered trademark of TP-LINK Technologies CO., Ltd. Other brands and product names are trademarks or registered trademarks of their respective holders. No part of the specifications may be reproduced in any form or by any means or used to make any derivative such as translation, transformation, or adaptation without permission from TP-LINK Technologies CO., Ltd.

Maximum wireless speed of up to 1300Mbps is the theoretical data rate derived from IEEE standard 802.11 specifications. Actual data throughput and wireless coverage will vary due to network conditions and environmental factors including volume of network track, building materials and construction, network overhead, actual data throughput rate, and wireless coverage. TP-LINK makes no express or implied representations or warranties about this product's compatibility with any future standards. 2.4GHz Performance Mode requires 256 QAM support on Wi-Fi client.

www.tp-link.com